### QA: Dynamic Analysis

17-313 Fall 2024 Foundations of Software Engineering <u>https://cmu-17313q.github.io</u> Eduardo Feo Flushing





### Administrivia

- Teamwork:
  - *"Every member of the team must contribute to the implementation".*
- Evidence of contribution
  - GitHub commits/PRs
- Individual grade penalty may apply in case of insufficient contribution
- Contact course staff to request regrades

### Learning Goals

- Describe random test-input generation strategies such as fuzz testing
- Identify and discuss the key challenges associated with performance testing in software development.
- Understand the ideas behind chaos engineering and how it is used to test resiliency of cloud-based applications
- Describe A/B testing for usability
- Recommend appropriate dynamic analysis techniques for specific software quality issues.





### Automated Analysis for Functional and Non-Functional Properties

- Correctness Static Analysis and Testing
- Robustness Fuzzing
- Performance Profiling
- Scalability Stress testing
- Resilience Soak testing
- Reliability Chaos Engineering
- Usability A/B testing





### Automated Analysis for Functional and Non-Functional Properties

- Correctness Static Analysis and Testing
- Robustness Fuzzing
- Performance Profiling
- Scalability Stress testing
- Resilience Soak testing
- Reliability Chaos Engineering
- Usability A/B testing





### Outline

- Fuzz Testing
- Performance Testing and Debugging
- Testing in Production
  - Reliability: Chaos Engineering
  - GUI and Usability: A/B Testing

larnegie

niversity



### Disclaimer

Many (unintentional) references to animals ahead






### Security and Robustness







On a

dark and stormy night one of the authors was logged on to his workstation on a dial-up line from home and the rain had affected the phone lines; there were frequent spurious characters on the line. The author had to race to see if he could type a sensible sequence of characters before the noise scrambled the command. This line noise was not surprising; but we were surprised that these spurious characters were causing programs to crash.

Communications of the ACM (1990)

How to identify these bugs?

"





### Infinite monkey theorem

"a **monkey** hitting keys **at random** on a typewriter **keyboard** for an **infinite amount of time** will almost surely type any given text, including the complete works of **William Shakespeare.**"

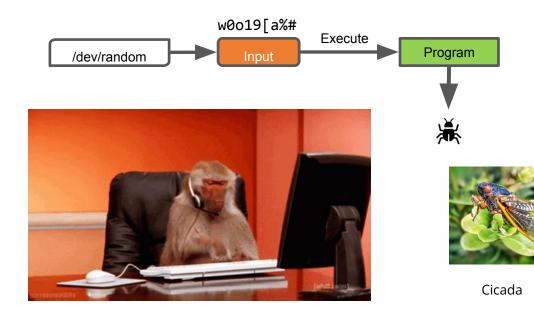


https://en.wikipedia.org/wiki/Infinite\_monkey\_theorem





### Fuzz Testing



A 1990 study found crashes in: adb, as, bc, cb, col, diction, emacs, eqn, ftp, indent, lex, look, m4, make, nroff, plot, prolog, ptx, refer!, spell, style, tsort, uniq, vgrind, vi





### Common Fuzzer-Found Bugs in C/C++

<u>Causes</u>: incorrect arg validation, incorrect type casting, executing untrusted code, etc.

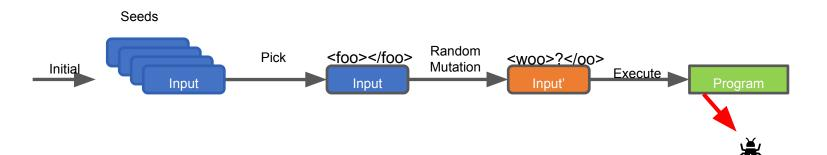
<u>Effects</u>: buffer-overflows, memory leak, division-by-zero, use-after-free, assertion violation, etc. ("crash")

<u>Impact</u>: security, reliability, performance, correctness





### Mutation-Based Fuzzing (e.g. Radamsa)



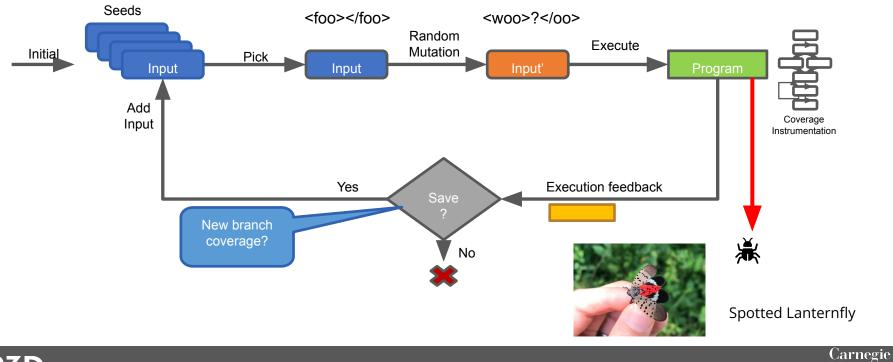


Hercules Beetle





### Coverage-Guided Fuzzing (e.g. AFL)



Mellon University



### **Mutation Heuristics**

- Binary input
  - Bit flips, byte flips
  - Change random bytes
  - Insert random byte chunks
  - Delete random byte chunks
  - Set randomly chosen byte chunks to *interesting* values e.g. INT\_MAX, INT\_MIN, 0, 1, -1,
- Text input
  - Insert random symbols relevant to format (e.g. "<" and ">" for xml)
  - Insert keywords from a dictionary (e.g. "<project>" for Maven POM.xml)
- GUI input
  - Change targets of clicks
  - Change type of clicks
  - Select different buttons
  - Change text to be entered in forms
  - ... Much harder to design





### **Fuzzing in practice**

- Google uses ClusterFuzz to fuzz all Google products
- Supports multiple fuzzing strategies
- "As of February 2023, ClusterFuzz has found ~27,000 bugs in Google (e.g. Chrome)."



arnegie

niversity



### **Fuzzing in practice**

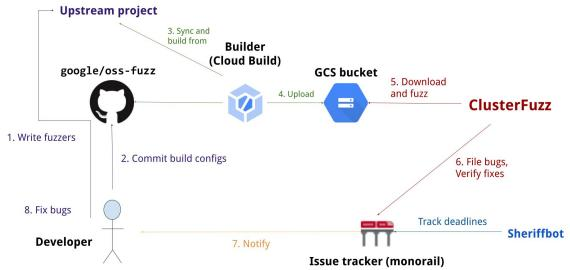
- After the OpenSSL Heartbleed vulnerability discovered in 2016, Google launched OSS-Fuzz
- Free service for open source projects
  - *"The project must have a significant user base and/or be critical to the global IT infrastructure."*
- OSS-Fuzz privately alerts developers to the bugs detected.
- Supports CI (e.g., triggered from GitHub actions)







### OSS-Fuzz: Free Fuzzing for Open Source Software



"As of August 2023, OSS-Fuzz has helped identify and fix over <u>10,000</u> vulnerabilities and <u>36,000</u> bugs across <u>1,000</u> projects." Some projects include: nodejs, django, mysql-server, redis-py, apache-httpd, openvpn, openssl

> Carnegie Mellon University



### Activity:

Pick one scenario based on where you are seating

- E-Commerce Web Application (front rows)
- Automotive Software for Self-Driving Cars (middle rows)
- Mobile Gaming Application (back rows)

Discuss in groups of 2-3 the applicability of fuzz testing in your scenario, considering:

- Types of inputs to fuzz.
- Potential vulnerabilities or bugs fuzz testing might uncover.
- Specific challenges in implementing fuzz testing for the scenario.

Bonus: How fuzz testing could be integrated into the development cycle for that particular application?





# Performance Testing and Debugging





### **Performance Testing**

- Goal: Identify *performance bugs*. What are these?
  - Unexpected bad performance on some subset of inputs
  - Performance degradation over time
  - Difference in performance across versions or platforms
- Not as easy as functional testing. What's the baseline?
  - Fast = good, slow = bad // but what's the threshold?
  - How to get reliable measurements?
  - How to debug where the issue lies?





## Performance regression testing helps identify trends

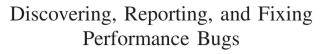
- Measure execution time of critical components
- Log execution times and compare over time

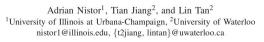






### Performance bugs are "bad" bugs



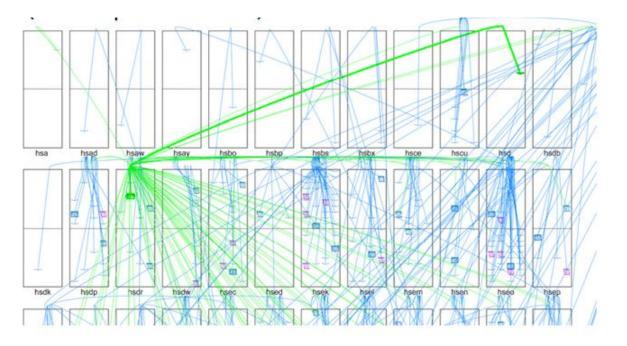


- Fixing performance bugs is usually more difficult than fixing non-performance bugs
- Performance bugs usually don't generate incorrect results or crashes
- Difficult to diagnose:
  - system load, hardware configuration, network conditions, user-specific workflows, interactions with other systems
- Big impact on user experience





### A search query in Google Data Centers



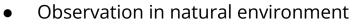
Dick Sites - "Data Center Computers: Modern Challenges in CPU Design"





### Catching performance bugs





- Real-time data collection
- Understanding ecosystem impact
- Non-invasive techniques
- Behavioral pattern analysis



- Observation in real-time operation
- Monitoring system performance & resources
- Analyzing software's interaction with its surroundings
- Minimal impact on running application
- Detecting anomalies and performance issues





### Profiling and tracing

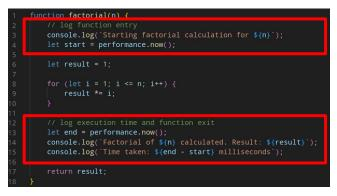
- Profiling is a process to analyze and measure the performance of a program or specific parts of its code (e.g., functions).
- Tracing is about understanding the flow of execution and the behavior of a program.
  - Record sequential events (function calls) that occur during the execution of a program
- Both can be used to identify bottlenecks in execution time and memory





### Performance analysis via instrumentation

- Embedding additional code to monitor the program's behavior
- <u>Usage:</u>
  - Source Code (**Static**): Additional instructions for data collection.
  - Binary Files (**Dynamic**): Inserting monitoring code at runtime without altering the source.
- <u>Applications:</u>
  - **Profiling**: Execution time, function call frequency, and resource usage.
  - **Tracing**: Record detailed execution flow, tracking function entries/exits and event sequences.







### What's the output of this program?

<pre>def f1(): return f2</pre>	()	
--------------------------------	----	--

- def f2(): return f3()
- def f3(): return f4()
- def f4(): return f5()
- def f5(): return f6()
- def f6(): return f7()
- def f7(): return f8()
- def f8(): return f9()
- def f9(): return f10()

```
def fl0():
    crash = 1 // 0 # don't do this at home
```

#### File "test python error.py", line 41, in <module> f1() File "test python error.py", line 20, in f1 def f1(): return f2() File "test python error.py", line 22, in f2 def f2(): return f3() File "test\_python\_error.py", line 24, in f3 def f3(): return f4() File "test python error.py", line 26, in f4 def f4(): return f5() File "test python error.py", line 28, in f5 def f5(): return f6() File "test python\_error.py", line 30, in f6 def f6(): return f7() File "test\_python\_error.py", line 32, in f7 def f7(): return f8() File "test python error.py", line 34, in f8 def f8(): return f9() File "test\_python\_error.py", line 36, in f9 def f9(): return f10() File "test\_python\_error.py", line 39, in f10 crash = 1 / / 0 # don't do this at home ZeroDivisionError: integer division or modulo by zero



f1()



### Sampling stack traces

<pre>def f1():</pre>	return	f2()
----------------------	--------	------

- def f2(): return f3()
- def f3(): return f4()
- def f4(): return f5()

def f5(): return f6()

```
def f6(): return f7()
```

def f7(): return f8()

```
def f8(): return f9()
```

```
def f9(): return f10()
```

```
def f10():
    stack_trace = traceback.extract_stack()
    printStack(stack_trace)
```

File "test python traceback.py", line 32, in <module> f1() File "test\_python\_traceback.py", line 10, in f1 def f1(): return f2() File "test python traceback.py", line 12, in f2 def f2(): return f3() File "test python traceback.py", line 14, in f3 def f3(): return f4() File "test python traceback.py", line 16, in f4 def f4(): return f5() File "test\_python\_traceback.py", line 18, in f5 def f5(): return f6() File "test python traceback.py", line 20, in f6 def f6(): return f7() File "test\_python\_traceback.py", line 22, in f7 def f7(): return f8() File "test python traceback.py", line 24, in f8 def f8(): return f9() File "test python traceback.py", line 26, in f9 def f9(): return f10() File "test\_python\_traceback.py", line 29, in f10 stack trace = traceback.extract stack()



f1()



### Sampling stack traces

def	f1():	return	f2()
def	<mark>f2():</mark>	return	f3()
		stack(st	= traceback.extract_stack( :ack_trace)
def	f4():	return	f5()
def	f5():	return	f6()
def	<mark>f6()</mark> :	return	f7()
def	<mark>f7</mark> ():	return	f8()
def	<mark>f8():</mark>	return	f9()
def	<b>f9():</b>	return	f10()
	f10(): return		
f1()			

File "test\_python\_traceback.py", line 34, in <module>
f1()
File "test\_python\_traceback.py", line 10, in f1
def f1(): return f2()
File "test\_python\_traceback.py", line 12, in f2
def f2(): return f3()
File "test\_python\_traceback.py", line 15, in f3
stack\_trace = traceback.extract\_stack()



1 T (




### Flame Graphs

## Flame Graph

THIS VISUALIZATION OF SOFTWARE Execution Is a New Necessity for Performance BRENDAN GREGG, NETFLIX

n everyday problem in our industry is understanding how software is consuming resources, particularly CPUs. What exactly is consuming how much, and how did this change since the last software version?

#### FIGURE 3: FULL MYSQL DTRACE PROFILE OUTPUT




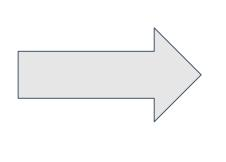


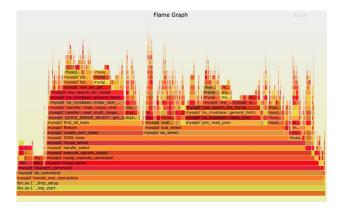




#### FIGURE 3: FULL MYSQL DTRACE PROFILE OUTPUT





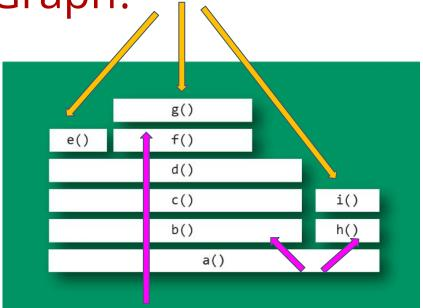






### How to read a Flame Graph?

- Top edges of the flame graph show the functions that were running on when the stack trace was collected
- Top down shows ancestry
- Box width proportional to presence in stack traces








## Q. What does the flame graph for this code look like?

def f2(): return f3() def f3(): return f4() def f4(): return f5() def f5(): uselessSum=0 for i in range(10000): uselessSum += 1 return f6() + uselessSum def f6(): return f7() def f7(): return f8() def f8(): return f9() def f9(): return f10() def f10(): return 42 while True: f1()







**S3D** 



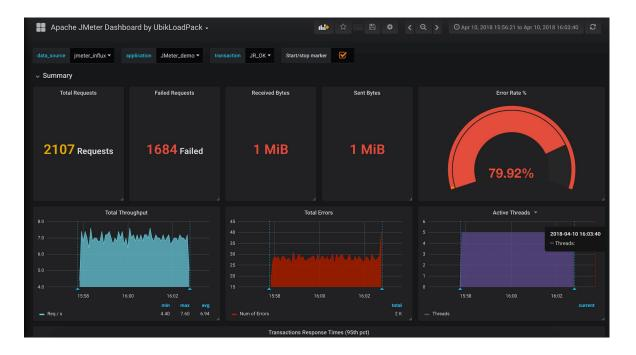
### Profilers often included in IDEs

Presses     Construction     Construction     Construction     Construction     Construction     Construction     Construction	F Profilee 🍋 Force GC	CALL TREE 09.27.33	ge loct Group		Tree Root Tree	Expand Hot Path 9:27:48	99.27.53				09-28-03
09.27.19 09.27.	•23 (99.27.28	99,27,33									
		P									
							Own Time	(ms)	Total Time (n		Hit Count
ess # 9696 (Demo.RayTracer)									45,078	100.00%	
	Run(System.Threading.ExecutionC			textCallback callbac			6			49.51%	2
									22,257		
	c_DisplayClass4. <startrender>b_</startrender>	_2(RayTracing.RenderPar	ameters o)					4 0.01%	22,255	Contraction of the local division of the loc	
08 RayTracing.RayTracer.Render								7 3.72%	21,849		
Strods         PzyTacingsRayTraces/TracedRayTRayTracing Savy RayTracing Saves scene, int depth)           amepace         • Ø& RayTracingSayTracedRayTracengSadet(BayTraceng Sadet(BayTraceng Sade						3 0.16%	18,993		88,80		
					16	3 0.36% 3 0.16%		38.98%	75,69		
• • • • • • • • • • • • • • • • •	<pre>for (int y = para {     var line = ne     for (int x =         (             color col             line(x *             line(x *</pre>	<pre>ameters.RenderRectan ow byte[this.parameter parameters.RenderRec lor = TraceRay(new Re 4 + 3] = 255; 4 + 2] = color.Red;</pre>	gle.Top; y < parame ers.Resolution.Widt ctangle.Left; x < p ay() { Start = para	ters.RenderRecta h * 4]; arameters.Render	ngle.Bottom &&	i Iparameters nt; x++)	.AbortSignaled	; y += par	ameters.Renc	derStep)	75,69
1,3	0 (-) 298 1 (-) 298 357 (1.64%) 89,102 0 (-) 88,804 27 (93.03%) 88,804 174 (0.80%) 86,804 272 (1.25%) 88,804	0 (-)         298         (wr line + n)           1 (-)         298         war line + n)           357 (1.648)         89,182         for (int x = 0)           85,864         60,000         88,864           174 (0.886)         88,864         1int x = 1           727 (1.258)         88,864         1int x = 2           727 (1.258)         88,864         1int x = 2           728 (1.188)         88,864         1int x = 1	0 (.)         298         {           1 (.)         298         yer line = now byte(this.paramet           357 (1.64%)         89,102         for (int x = parameters.RenderRe           0 (.)         88,804         (           0 (.)         88,804         (           174 (0.80%)         88,804         (           172 (0.28%)         88,804         (           272 (1.25%)         88,804         (           258 (1.18%)         88,804         (	0 (-)         288         (           1 (-)         288         (           357 (1.648)         89,102         for (int x = parameters.Resolution.Widt           90 (-)         88,864         (           174 (0.686)         88,864         11me[x = 4 = 3] = 255;           172 (1.258)         88,864         11me[x = 4 = 3] = 205;           127 (1.258)         88,864         11me[x = 4 = 4] = color.Red;           128 (1.188)         88,864         11me[x = 4 = 4] = color.Red;	<pre>0 (-) 288 {</pre>	<pre> 0 (-) 288 ( ver lime * new hy/s[this.parameters.Resolution.kidth * 4]; 357 (1.64K) 89,102 (-) 88,864 ( color color = TraceMay(now May() (Start = parameters.Scene.Camera.Pos, Dir * 174 (0.48K) 88,864 lime[t * 4 + 3] = 235; (27 (21.25K) 88,864 lime[t * 4 + 3] = color.Med; 11me[x * 4 + 3] = color.Green; </pre>	0 (-)         200         {           1 (-)         200         {           357 (1.648)         09,102         for (int x = parameters.Resolution.Width * 4];           357 (1.648)         69,102         for (int x = parameters.Resolution.Width * 4];           40 (-)         88,804         for (int x = parameters.Resolution.Width * 4];           27 (04.688)         88,804         for (int x = parameters.Resolution.Width * 4];           27 (04.688)         88,804         line[x * 4 * 3] = 25;           27 (1.258)         88,804         line[x * 4 * 3] = 25;           258 (1.188)         88,804         line[x * 4 * 1] = color.Areen;	<pre>0 (-) 288 {     ver line = new by/s[this.parameters.Resolution.Width * 4];     for (int x = parameters.RenderRectangle.Left; x &lt; parameters.RenderRectangle.Kight; x++)</pre>	<pre></pre>	<pre></pre>	<pre>0 (-) 288 {</pre>





#### Domain-Specific Perf Testing (e.g. JMeter for Java web apps)



Carnegie Mellon University

http://jmeter.apache.org



# Stress testing

- Scalability/Robustness testing technique: test beyond the limits of normal operation.
- Can apply at any level of system granularity.
- Key idea: throw large amounts of input / requests and see how the program behaves
- Often a way to test the error-handling capabilities of the application





# Real Issues: Disney+ Launch

- Lots of issues reported on launch day.
- Disney had planned for a spike in traffic.
  - Tested massive concurrent video streaming capability.
- BUT: the stress was in paths other than streaming
  - User account creation
  - Logins and auth
  - Browsing old titles





Unable to connect to Disney+ There seems to be an issue connecting

to the Disney+ service. Please try again later if the issue persists.

larnegie

niversity



# Soak testing

- A system may behave exactly as expected under artificially limited execution conditions, but fail in production after extended use.
  - E.g., Memory leaks may take longer to lead to failure
- **Soak testing** a system involves applying a significant load over a significant period of time and observing system resilience.
- Time-consuming to run but useful to apply at big release milestones or when making infrastructure changes.



# Activity:

Pick one scenario based on where you are seating

- E-Commerce Web Application (**front rows**)
- Automotive Software for Self-Driving Cars (**middle rows**)
- Mobile Gaming Application (back rows)

Discuss in groups of 2-3:

- Enumerate specific performance challenges in the your scenario.
- Pick one dynamic analysis technique to address some of these challenges.





# **Testing in Production**





### Beta testing







# Telemetry

#### Crash2.exe

Crash2.exe has encountered a problem and needs to close. We are sorry for the inconvenience.

If you were in the middle of something, the information you were working on might be lost.

#### Please tell Microsoft about this problem.

We have created an error report that you can send to us. We will treat this report as confidential and anonymous.

To see what data this error report contains, click here.

Send Error Report

Don't Send





# **Reliability testing**

- What happens when some components of a large complex system fail? Can the system recover and keep working?
- How can you test the reliability of something as complex as Netflix or Google maps or Instagram?
- One idea: simulate a large-scale deployment and induce random failures in various components
- Another idea... Test in Production with **Chaos Engineering**





# What is chaos engineering?

"Chaos Engineering is the discipline of experimenting on a system in order to build confidence in the system's capability to withstand turbulent conditions in <u>production</u>."

principlesofchaos.org





### Chaos Engineering: Testing in Production

- Purposefully take down components in a **live deployment**.
- Observe system response. Do failovers work correctly?
- Tests the failure-handling and fallback capabilities of large systems.
- Useful in preparing for natural disasters or cyberattacks.





# Example: Google

Terminate network in Sao Paulo for testing:

 Hidden dependency takes down links in Mexico which would have remained undiscovered without testing

Turn off data center to find that machines won't come back:

 Ran out of DHCP leases (for IP address allocation) when a large number of machines come back online unexpectedly.





#### Why would you break things on purpose?









#### Failures in Microservice Architectures

Network may be partitioned

Server instance may be down

Communication between services may be delayed

Server could be overloaded and responses delayed

Server could run out of memory or CPU



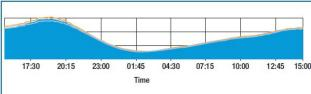


# Example: Netflix

Significant deployment on AWS cloud. Hundreds of updates to microservices and infrastructure through the day.

**Chaos Monkey** randomly takes down AWS instances or network connections or randomly changes config files.

How to tell "are we still good?" Key metric: Stream Starts per Second (SPS) Measures *availability* 



**FIGURE 2.** A graph of SPS ([stream] starts per second) over a 24-hour period. This metric varies slowly and predictably throughout a day. The orange line shows the trend for the prior week. The *y*-axis isn't labeled because the data is proprietary.







# Testing GUIs and Usability





# Automating GUI/Web Testing

- This is hard
- Capture and Replay Strategy
  - mouse actions
  - system events
- Test Scripts: (click on button labeled "Start" expect value X in field Y)
- Lots of tools and frameworks
  - e.g. Selenium for browsers
- Can avoid load on GUI testing by separating model from GUI
- Beyond functional correctness?





# Usability: A/B testing

- Controlled randomized experiment with two variants, A and B, which are the control and treatment.
- One group of users given A (current system); another random group presented with B; outcomes compared.
- Often used in web or GUI-based applications, especially to test advertising or GUI element placement or design decisions.







• A company sends an advertising email to its customer database, varying the photograph used in the ad...





## Example: group A (99% of users)









### Example: group B (1%)

My name is "Jack"



# <u>Act now!</u> Sale ends soon!





# **Bing Experiment**

- Experiment: Ad Display at Bing
- Suggestion prioritized low
- Not implemented for 6 months
- Ran A/B test in production
- Within 2h revenue-too-high alarm triggered suggesting serious bug (e.g., double billing)
- Revenue increase by 12% \$100M annually in US
- Did not hurt user-experience metrics

	WEB IMAGES VIDEOS MAPS SHOPPING LOCAL NEWS MORE	
MS Beta	flowers	P
	358,000,000 RESULTS	
	Flowers at 1-800-FLOWERS®	Ads
	Fresh Flowers & Gifts at 1-800-FLOWERS. 100% Smile Guarantee. Shop Now	
	FTD® - Flowers 🕾	
	Get Same Day Flowers in Hours! Buy Now for 25% Off Best Sellers.	
	Send Flowers from \$19.99 P	
	Send Roses, Tulips & Other Flowers. "Best Value" -Wall Street Journal. proflowers.com is relied in the on pizrate (1307 reviews)	
	50% Off All Flowers	
	All Flowers on the Site are 50% Off. Take Advantage and Buy Today!	
	WEB IMAGES VIDEOS MAPS SHOPPING LOCAL NEWS MORE	
	flowers	P
	358,000,000 RESULTS	
	FTD® - Flowers Get Same Day Flowers in Hours!	Ads
	www.FTD.com Buy Now for 25% Off Best Sellers.	
	Flowers at 1-800-FLOWERS®   1800flowers.com	
	Fresh Flowers & Gifts at 1-800-FLOWERS 100% Smile Guarantee, Shop Now	-
	Send Flowers from \$19.99 Send Roses, Tulips & Other Flowers www.ProFlowers.com	
	"Best Value" -Wall Street Journal. proflowers.com is rated ★★★★★ on Bizrate (1307 reviews)	
	\$19.99 - Cheap Flowers - Delivery Today By A Local Floristl 🦈	
	www.FromYouFlowers.com	

Kohavi, Ron, Diane Tang, and Ya Xu. "Trustworthy Online Controlled Experiments: A Practical Guide to A/B Testing." 2020.







Source: https://cognetik.com/why-you-should-build-an-ab-test-dashboard/





### A/B Testing

- Requires monitoring tools and telemetry
- Requires good metrics and statistical tools to identify significant differences.
  - E.g. clicks, purchases, video plays
- Must control for confounding factors
- Automation:
  - Stop experiments when confident in results
  - Stop experiments resulting in bad outcomes (crashes, very low sales)
  - Automated reporting, dashboards





# Learning Goals

- Describe random test-input generation strategies such as fuzz testing
- Identify and discuss the key challenges associated with performance testing in software development.
- Understand the ideas behind chaos engineering and how it is used to test resiliency of cloud-based applications
- Describe A/B testing for usability
- Recommend appropriate dynamic analysis techniques for specific software quality issues.



